
Interfaith Marriage Survey

of Hindus



September 2022 InterfaithShaadi.org

InterfaithShaadi.org Equality for Happiness @ Patheos @Copyrights2022





eSurvey 91% Smartphone responses 2,341 Viewed 1,083 Total responses

710 Completed

3 min Average response time



5 Continents 20 Countries 47% have children 18+ years

45% from India

Rest: 88% out of India for more than 10 years





59% do not feel the society discriminates against interfaith couples or were neutral



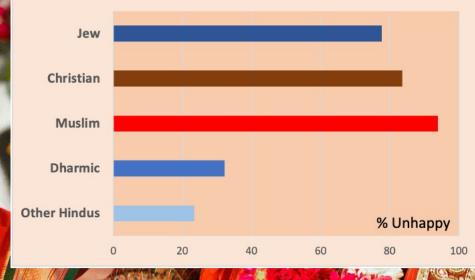
96% unhappy with Hindu-Muslim Marriage

More concerns with Abrahamic vs. Dharmic



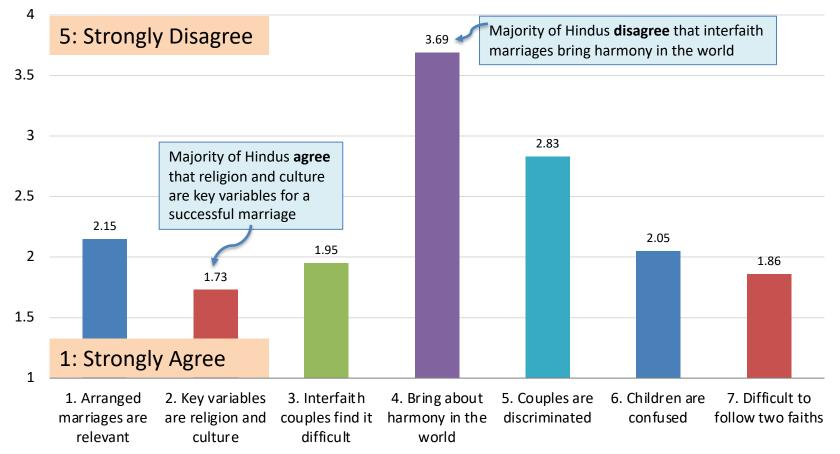
InterfaithShaadi.org, Equality for Happiness @ Patheos, @Copyrights2022

Hindus concerned if their daughter marries ...



Views of Hindus on Interfaith Marriages

Agreement or disagreement on a scale of 1-5

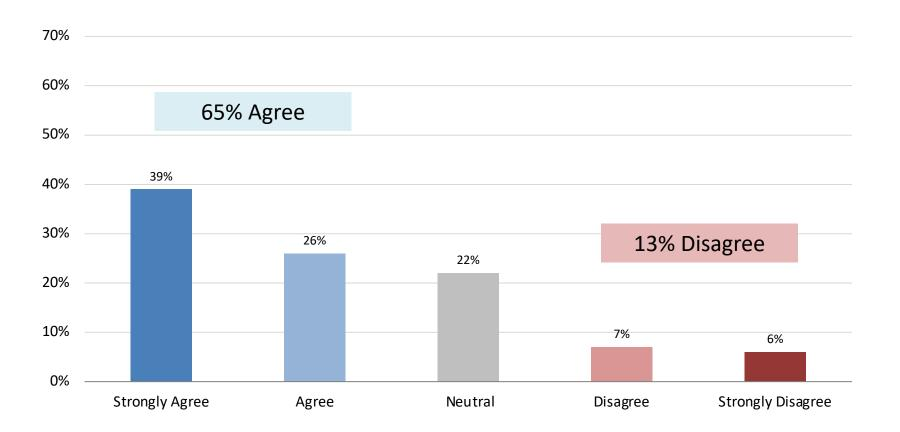


1. I believe that arranged marriages that our ancestors followed are still very relevant to the current times.

- 2. I believe one of the key variables for a successful marriage is religion and culture.
- 3. I believe that arranged marriages that our ancestors followed are still very relevant to the current times.
- 4. I believe one of the key variables for a successful marriage is religion and culture.
- 5. Couples who have Inter faith or Inter religion marriages find it difficult to adjust with their families.
- 6. Inter faith or Inter religion marriages bring about harmony in the world.
- 7. Children from Inter faith marriages are confused and find difficult to adjust.

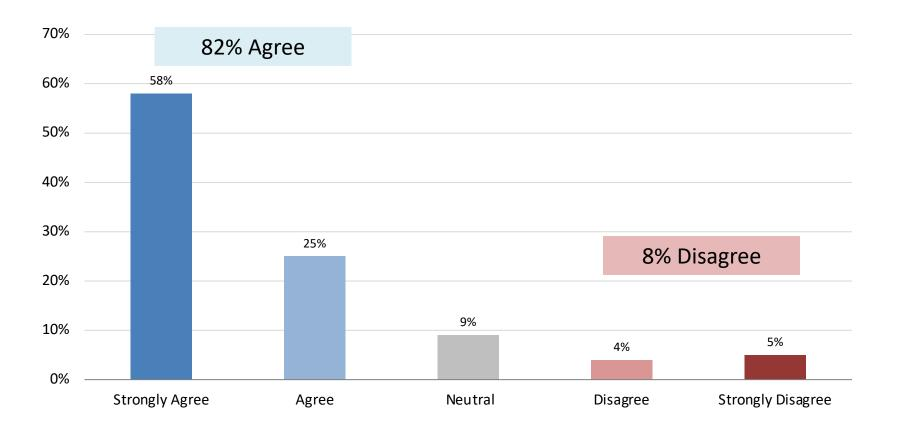
4

I believe that arranged marriages that our ancestors followed are still very relevant to the current times



Mean : 2.153 | Confidence Interval @ 95% : [2.064 - 2.242] | Standard Deviation : 1.181 | Standard Error : 0.045

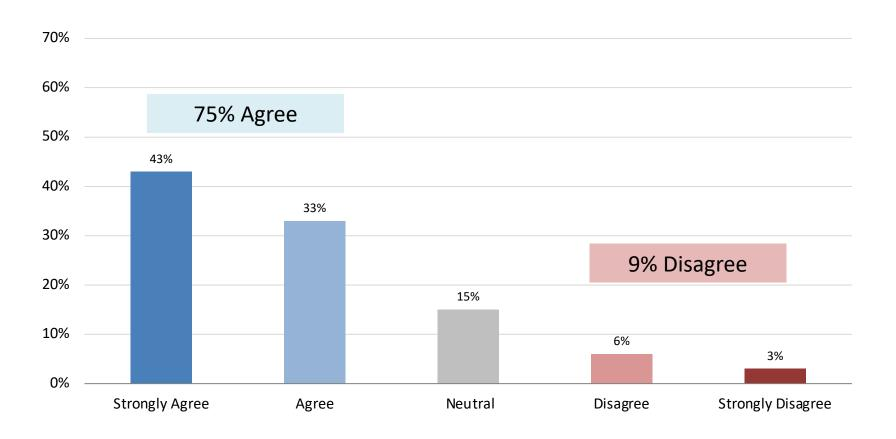
I believe one of the key variables for a successful marriage is religion and culture



Mean : 1.732 | Confidence Interval @ 95% : [1.650 - 1.814] | Standard Deviation : 1.081 | Standard Error : 0.042



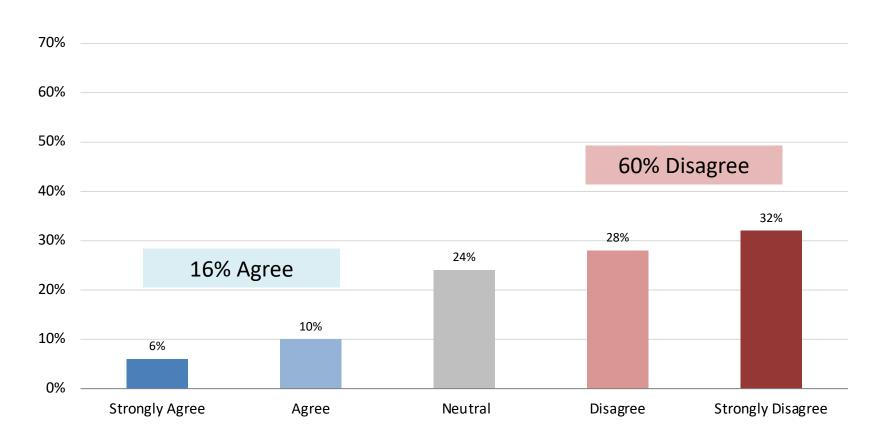
Couples who have Inter faith or Inter religion marriages find it difficult to adjust with their families



Mean : 1.945 | Confidence Interval @ 95% : [1.866 - 2.025] | Standard Deviation : 1.056 | Standard Error : 0.041



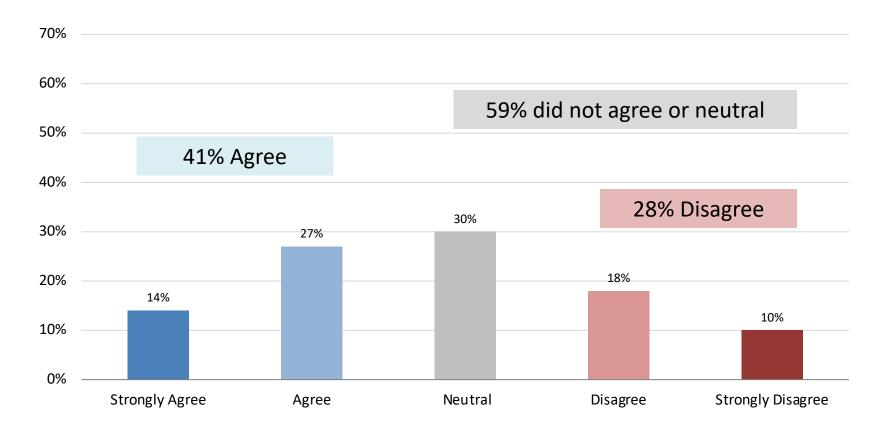
Inter faith or Inter religion marriages bring about harmony in the world



Mean : 3.686 | Confidence Interval @ 95% : [3.596 - 3.777] | Standard Deviation : 1.200 | Standard Error : 0.046


Inter faith or Inter religion marriages are discriminated against in society

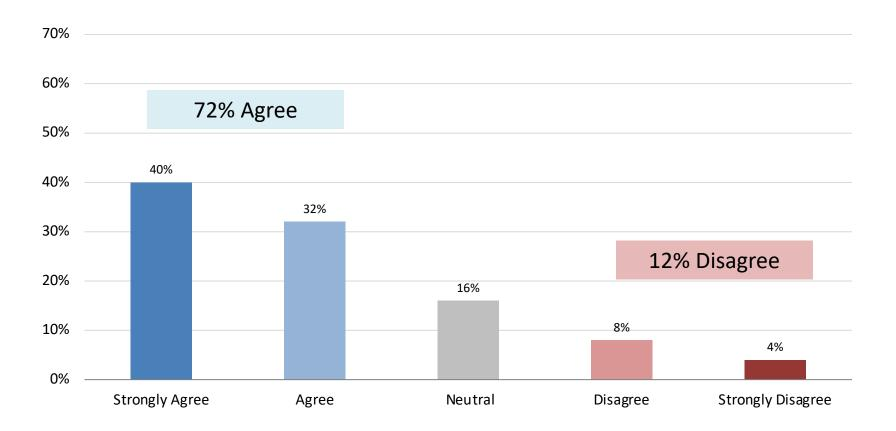




Mean : 2.832 | Confidence Interval @ 95% : [2.742 - 2.922] | Standard Deviation : 1.188 | Standard Error : 0.046

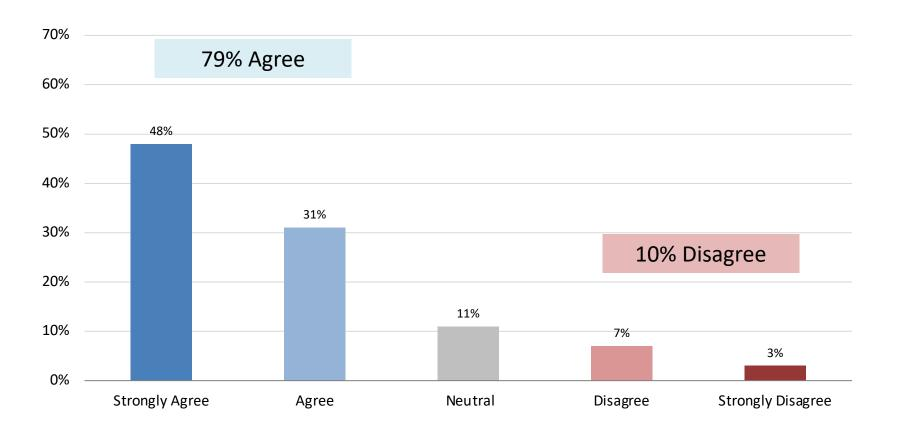
Children from Inter faith marriages are confused and find difficult to adjust





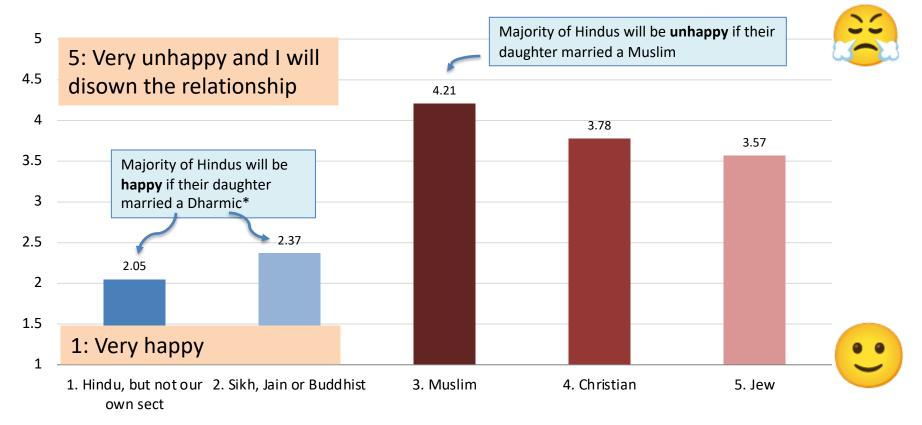
Mean : 2.052 | Confidence Interval @ 95% : [1.967 - 2.137] | Standard Deviation : 1.121 | Standard Error : 0.043

It is difficult for inter faith couples to practice two different sets of religious ideologies in the same household



Mean : 1.860 | Confidence Interval @ 95% : [1.780 - 1.940] | Standard Deviation : 1.055 | Standard Error : 0.041


Happy or unhappy on a scale of 1-5



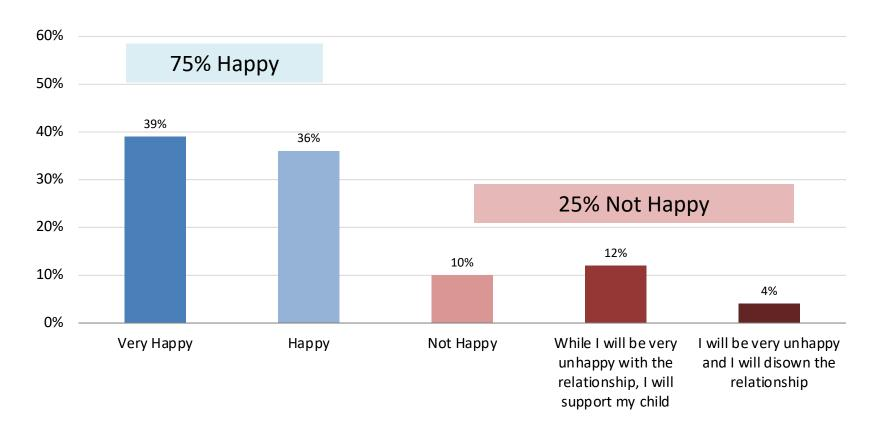
Question: The following is a hypothetical situation for you to address. There is no right or wrong answer to the questions, we are interested to understand your observation: Hypothetically, let us say, your daughter decides to marry any one of the below, what would your response be?

Ratings: 1. Very Happy, 2. Happy, 3. Not Happy, 4. While I will be very unhappy with the relationship, I will support my child and 5. I will be very unhappy, and I will disown the relationship (minimum possible score 1.0)

* A question "daughter marring to a Hindu from your own sect" was not asked.



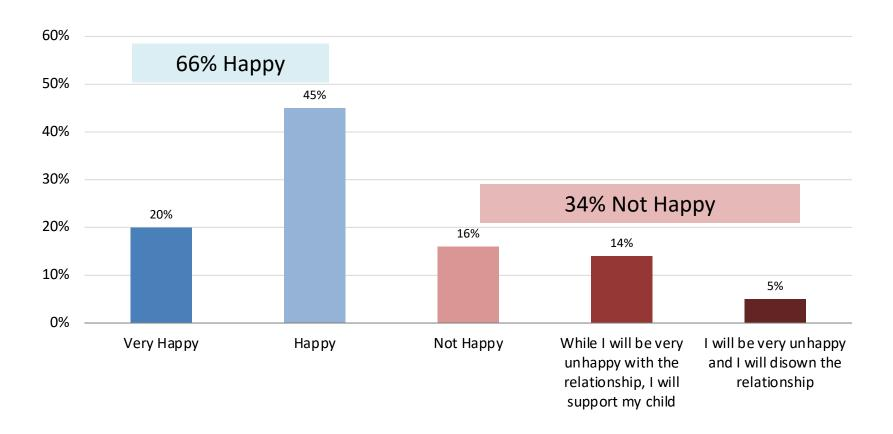
Hindu, but not our sect*

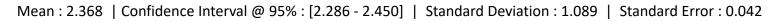


Mean : 2.047 | Confidence Interval @ 95% : [1.962 - 2.133] | Standard Deviation : 1.135 | Standard Error : 0.044


* A question "daughter marring to a Hindu from your own sect" was not asked.

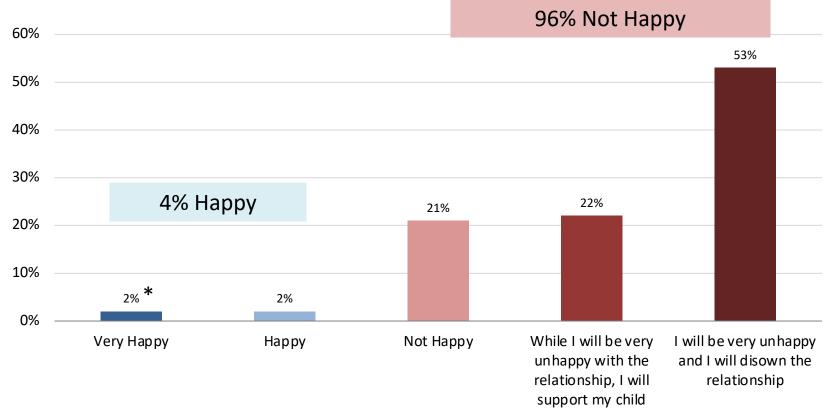
Sikh, Jain or Buddhist





Muslim



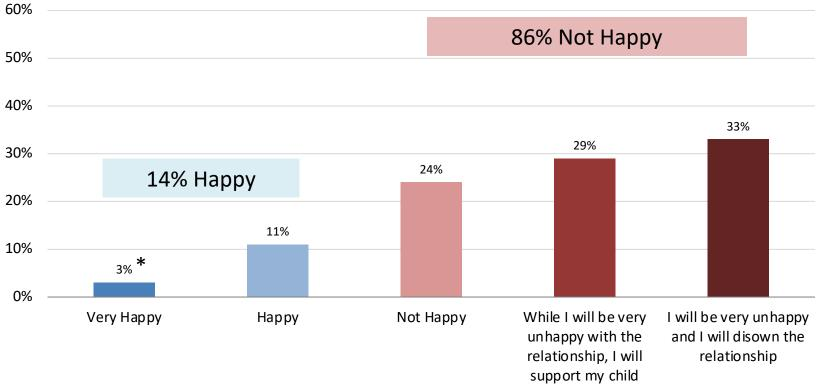


* All these 12 respondents (2%) also replied Very Happy for all 5 faiths/groups

Mean : 4.210 | Confidence Interval @ 95% : [4.137 - 4.284] | Standard Deviation : 0.976 | Standard Error : 0.038

Christian

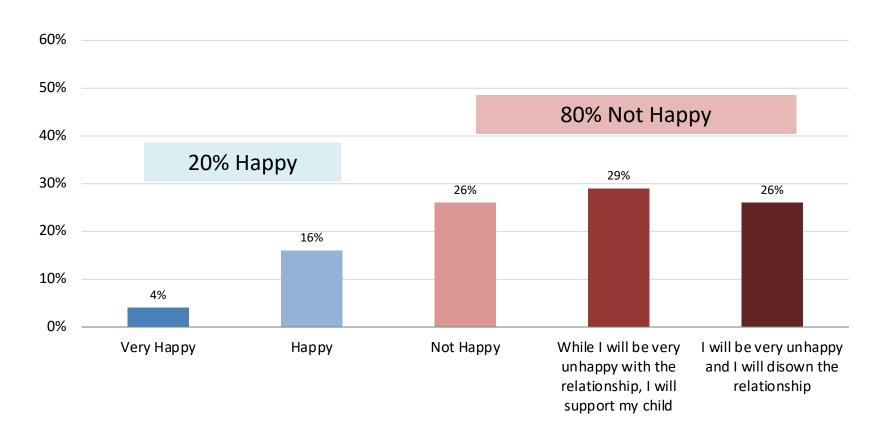




* 2% of respondents replied Very Happy for all 5 faiths/groups

Mean : 3.785 | Confidence Interval @ 95% : [3.701 - 3.868] | Standard Deviation : 1.105 | Standard Error : 0.043

Jew



Mean : 3.570 | Confidence Interval @ 95% : [3.483 - 3.656] | Standard Deviation : 1.146 | Standard Error : 0.044

InterfaithShaadi.org @Copyrights2022 Contact: InterfaithShaadi@gmail.com Equality for Happiness @ Patheos